OH Gov. DeWine COVID-19 update_8.6.2021

Fri. Aug. 6	1,138,600	1666	62425	8521	20556
	Total Cases	New Cases	Number of	ICU Admissions	Total Deaths in
	(CDC)		Hospitalizations		Ohio
Thurs. Aug. 5	1,136,934	1969	62318	8516	125.1
	Total Cases	New Cases	Number of	ICU Admissions	Cases per 100,000
	(CDC)		Hospitalizations		
Weds. Aug. 4	1,134,965	2167	62242	8503	
	Total Cases	New Cases	Number of	ICU Admissions	
	(CDC)		Hospitalizations		
Tues. Aug. 3	1,132,798	1769	62129	8488	20530
	Total Cases	New Cases	Number of	ICU Admissions	Total Deaths in
	(CDC)		Hospitalizations		Ohio
Mon. Aug. 2	1,131,029	895	62005	8475	
	Total Cases	New Cases	Number of	ICU Admissions	
	(CDC)		Hospitalizations		
Sun. Aug. 1	1,130,134	857	61939	8469	
	Total Cases	New Cases	Number of	ICU Admissions	
	(CDC)		Hospitalizations		
Sat. July 31	1,129,277	1469	61922	8466	
	Total Cases	New Cases	Number of	ICU Admissions	
	(CDC)		Hospitalizations		
Fri. July 30	1,127,808	1183	61897	8465	20492
	Total Cases	New Cases	Number of	ICU Admissions	Total Deaths in
	(CDC)		Hospitalizations		Ohio

Updated daily at 2 p.m. - https://coronavirus.ohio.gov/wps/portal/gov/covid-19/

Governor DeWine and Dr. Vanderhoff conducted the first press conference regarding COVID-19 since May 24 this morning in light of the increasing numbers in Ohio and the spread of the delta variant.

The governor stated that he wanted to conduct today's press conference to make sure the public is getting updated, factual information so people can make decisions to protect their health. In particular, Governor DeWine and Dr. Vanderhoff stressed the importance of vaccines and the dangers to people who have not

received a vaccine yet. To highlight the difference, the Governor shared a chart detailing hospitalizations since January 2021:

Number of people hosp Jan. 1, 2021, due	
Total hospitalizations	18,662
Hospitalizations among people	e who
are not fully vaccinated*	18,367
Hospitalizations among people	e who
are fully vaccinated*	295
*A person is fully vaccinated against COVID-19 two weeks after receiving two weeks after receiving the second dose of a two-dose vaccine (such i	

The Delta variant is now the dominant strain of COVID-19 in Ohio. In May, less than 1% of lab sequenced cases were identified as the Delta variant. The most recent data from July 4th through July 17th, show that 86.4% of lab sequenced cases were the Delta variant. Dr. Vanderhoff outlined why the Delta variant of the virus is more dangerous than previous strains of the virus – noting that viral loads of delta are higher, meaning the virus creates more copies of itself once it gets into the body and make patients sicker, quicker.

Vaccination uptake remains slow in the state – less than 50% of the state's total population has received the first dose of the vaccine. The governor did say the number of people getting vaccinated each day is increasing. There has been an increase of vaccinations in 85 of Ohio's 88 counties in July compared to the previous month while last week saw an increase in all 88 counties compared to the first week in July.

The Governor said schools, businesses, and health providers are making own decisions and they are right to do so. The governor reiterated his belief in local control and individuals making their own decisions. For instance, both Columbus Public Health and Franklin County Public Health issued a mask advisory on Thursday, August 5, urging everyone to wear a mask indoors and in crowded areas regardless of vaccine status until further notice.

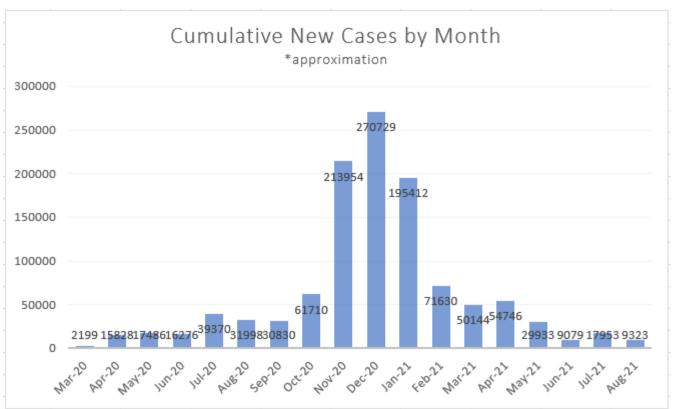
When asked whether he'd be doing something different if SB 22 (which restricts the state health department and local health departments' ability to issue health orders) was not in place, Governor DeWine said he takes the facts as they exist and urged everyone to get vaccinated and consider what they need to do to keep themselves and others safe.

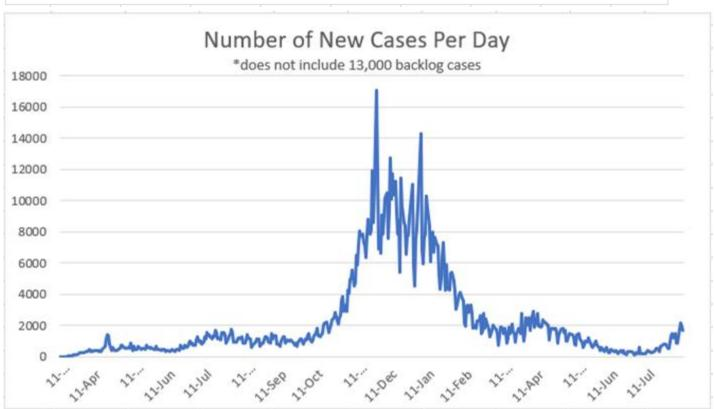
Updated guidance documents for schools, including new quarantine guidance for in-school exposures issued on August 5, and recommendations for social distancing, masking and congregating are available: <a href="https://coronavirus.ohio.gov/wps/portal/gov/covid-19/responsible-restart-ohio/sector-specific-operating-requirements/sec

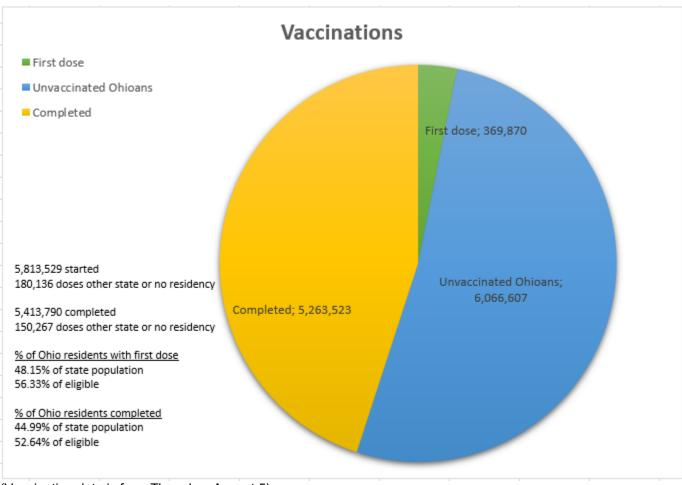
There were 899 confirmed COVID-19 patients hospitalized, up from 625 patients a week ago and 418 patients two weeks ago. The 7-day test positivity rate for confirmed tests was 5.9%.

Ohio COVID-19 Data Curves

The following are graphic representations of reported cases and immunizations using Ohio Department of Health data.







(Vaccination data is from Thursday, August 5)